


Screen reclaiming instructions for removing ink and stencil

1








Add 2 gallons of XSR-155 stencil remover to a drum of XID-480/25 ink degradent and then fill the remainder of the drum with water.

2







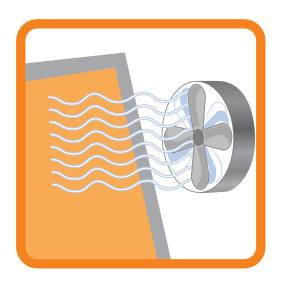
Apply mixed solution using a brush or spray to both sides of a screen that has had the ink scraped out. Leave for 2 minutes.

3



Pressure wash both sides with water.

4



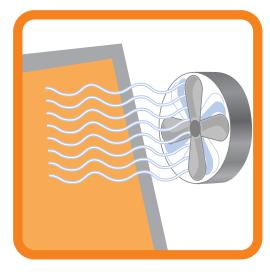
Allow screen to dry in front of a fan.

5



Apply XHR-AN using a brush to both sides of a screen. Leave about a 10" gap from the edge of the frame.

6



Allow screen to dry in front of a fan.

7



Apply XID-480 solution using a brush or spray to both sides of a screen.

8



Pressure wash both sides with water.

C





Apply XMP- Heavy Duty Mesh Prep to both sides of the screen and rinse off with a garden hose.

